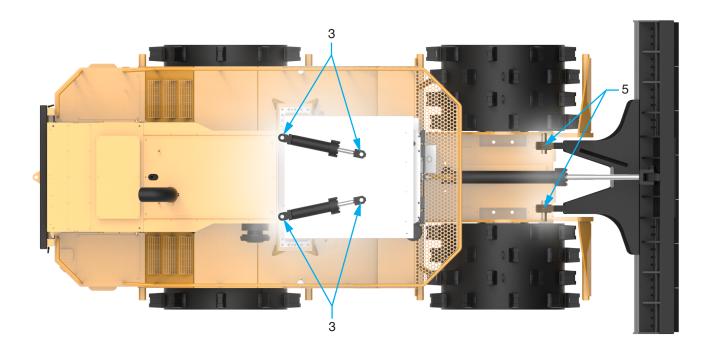


## **Lubrication LC90**

Proper and consistent lubrication of articulation points on your Wagner is vital to the longevity of your machine. Note: The drivelines require a different grease than the rest of the machine. See Fluids chart in Section 10-1, or the tables on page 2 for details.



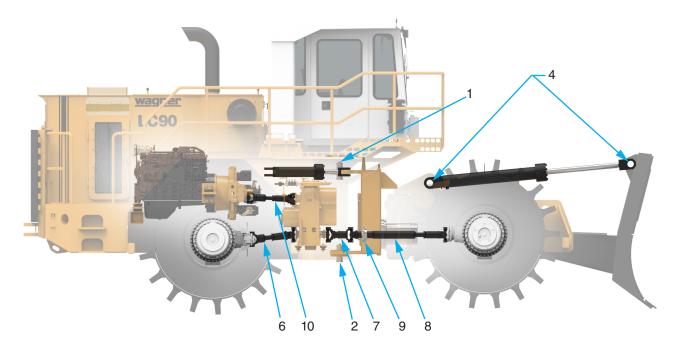


Figure 1 Lubrication Points

80-1384 Rev: 06-2022 1

## **Lubrication Schedule**

Refer to Figure 1.

10 Hours				
Before engine startup, check the following:				
1	Hinge Pin - Upper *b			
2	Hinge Pin - Lower *b			
3	Steering Cylinder Pins *b	Mobilgrease Special No. 2		
4	Hoist Cylinder Pins *b			
5	Bogie to Blade Pins *b			

	50 Hours	
6	Driveline - Transmission to Rear Axle *a	
7	Driveline - Transmission to Swivel *a	
8	Driveline - Swivel to Front Axle *a	Mobilith SHC 220 Grease
9	Driveline - Support Bearing *a	
10	Driveline - Transmission to Converter *a	

<sup>\*</sup>a Use handgun or lower pressure adaptor; lubricate sparingly.

## **Optional Central Lube**

Units with the optional central lube installed may be lubricated at the manifolds accessible near the swivel on the left side of the machine. See Figure 2. These points provide remote access to all lube points listed above, except for the drivelines. Those will still need to be lubricated at the drivelines themselves.




Figure 2 Optional Central Lube Points

2 80-1384 Rev: 06-2022

<sup>\*</sup>b Accessible at the central lube manifolds, if so equipped.