

## Features

- 1. FLUSH DRUM Drum flush with frame to reduce line wear from side pulls.
- 2. SELF-CONTAINED HYDRAULICS (SCH) Valve, pump, filter and hydraulic lines are inside winch for long component life and simplified winch installation.

#### 3. HEAVY-DUTY FRAME

Protects, and allows easy access to internal components.

#### 4. OIL BRAKE

Spring applied, multiple-disc hydraulically released and oil cooled for long life. No heat fade. Eliminates routine adjustments.

#### 5. MULTI-DISC CLUTCH

Hydraulically applied clutch is automatically synchronized with the oil brake for smooth winch line control.

#### 6. FREESPOOL

Standard freespool disconnects drum from gearing to allow wire rope to be pulled out by hand. Adjustable drag is standard.

## Performance & Specfications

		DC95	DC85	DC75
Bare Drum	Max. Line Pull (lbs)	41,800	40,300	34,800
	Line Speed @ 12,000 lbs	88 fpm	87 fpm	87 fpm
	Max. Line Speed	91 fpm	91 fpm	91 fpm
Full Drum	Max. Line Pull (lbs)	24,000	23,100	18,900
	Line Speed @ 12,000 lbs	149 fpm	148 fpm	147 fpm
	Max. Line Speed	158 fpm	158 fpm	158 fpm

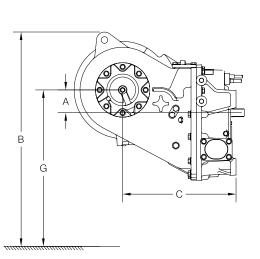
#### **Drum Size**

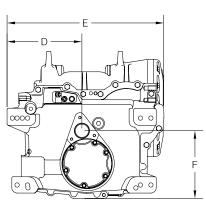
Barrel diameter	8.00 in.
Barrel length	7.62 in.
Flange diameter 1	6.02 in.

### **Ferrule Size**

	Туре	Length	Diameter
5/8" wire rope	B5	2 in	1.5 in.
3/4" wire rope	B5	2 in	1.5 in.

## **Dimensional Data**





Weight

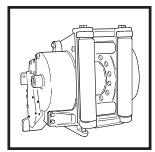
**Drum Capacity** 

and evenly spooled.)

Winch, without wire rope approx. .... 1250 lbs.

Dimensions	
Α	4.29 in.
В	42.00 in.
С	27.00 in.
D	14.00 in.
Е	29.56 in.
F	12.68 in.
G	31.00 in.

# Options



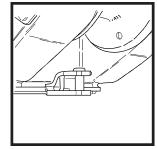
FAIRLEAD





ARCH

2300 Oregon Street Sherwood, OR 97140 USA ph: 503.625.2560 fx: 503.625.7269 www.alliedsystems.com marketing@alliedsystems.com



DRAWBAR

DISTRIBUTED BY:

FORM 86-562 (7/04)